
## Data Sheet | Item Number: 2004-406 Jumper; 6-way; insulated; light gray

https://www.wago.com/2004-406





Color: ■ light gray

Similar to illustration

Electrical data			
Ratings per IEC/EN		Ex information	
Nominal voltage (III/3)	800 V	Rated current (Ex e II)	30 A
Rated current	32 A		

Physical data	
Width	35.2 mm / 1.386 inches
Height	4.1 mm / 0.161 inches
Depth	19 mm / 0.748 inches
Jumper assignment	1-2-3-4-5-6

Material data	
Note (material data)	
	Information on material specifications can be found here
Color	light gray
Fire load	0.022 MJ
Weight	4.5 g

Environmental Testing (Environmental Conditions)	
Acceleration  0.101g (highest test level used for all axes)  0.572g (highest test level used for all axes)	
5g (highest test level used for all axes)  Test duration per axis 10 min.	
5 h	
Test directions X, Y and Z axes X, Y and Z axes	
X, Y and Z axes  Monitoring for contact faults/interrupti- Passed	
ons	
Voltage drop measurement before and Passed after each axis	
Simulated service life test through increased levels of noise-like vibration  Test passed according to Section 9 of the standard	

#### Data Sheet | Item Number: 2004-406

https://www.wago.com/2004-406



#### **Environmental Testing (Environmental Conditions)**

Extended test scope: Monitoring for contact faults/interruptions Passed Extended test scope: Voltage drop mea-Passed surement before and after each axis Passed Shock test Test passed according to Section 10 of the standard

Half sine

30 ms

3 pos. und 3 neg. Number of shocks per axis

Vibration and shock stress for rolling stock equipment

Passed

Shock form

Shock duration

Commercial data	
Product Group	22 (TOPJOB S)
eCl@ss 10.0	27-14-11-40
eCl@ss 9.0	27-14-11-40
ETIM 9.0	EC000489
ETIM 8.0	EC000489
PU (SPU)	25 pcs
Packaging type	Bag
Country of origin	DE
GTIN	4055143700177
Customs tariff number	85366990990

#### **Environmental Product Compliance**

RoHS Compliance Status Compliant, No Exemption

#### Approvals / Certificates

#### Declarations of conformity and manufacturer's declarations



Approval Standard **Certificate Name** Railway Railway Ready WAGO GmbH & Co. KG

#### Downloads

#### **Environmental Product Compliance**

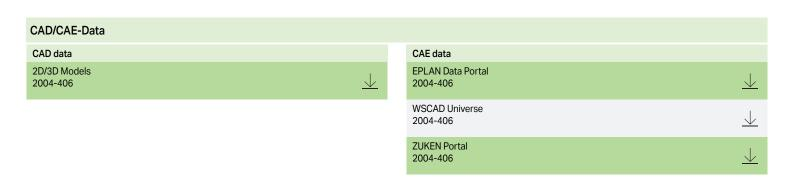
Compliance Search

**Environmental Product** Compliance 2004-406





#### 



#### **Installation Notes**

#### Commoning



Insert push-in type jumper bar and push down until it hits backstop.

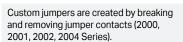


Removing a push-in type jumper bar: Insert the operating tool between the jumper and partition wall of the dual jumper slots, then lift up the jumper. Place the operating tool in the center of jumpers for up to five contacts (see above), or alternately on both sides for jumpers with more than five contacts.

#### Commoning









Marking with a felt-tip pen.

### Data Sheet | Item Number: 2004-406

https://www.wago.com/2004-406



#### Commoning



Stepping down via push-in type jumper bar.



# Stepping down via push-in type jumper bar:

Commoning via closed terminal side with end plate allows jumpering over two cross-section sizes, e.g., from 16 mm² (6 AWG) to 6 mm² (10 AWG) or from 6 mm² (10 AWG) to 2.5 mm² (14 AWG) (see illustration above).



# Stepping down via push-in type jumper bar:

Commoning via open terminal side with end plate allows jumpering over two cross-section sizes for 16 mm² (6 AWG) and 10 mm² (8 AWG) and one cross-section size for 6/4/2.5 mm² (10/12/14 AWG). An example: from 16 mm² (6 AWG) to 6 mm² (10 AWG) (see illustration above) or from 10 mm² (8 AWG) to 4 mm² (12 AWG).



#### Note:

The total current of the outgoing circuits must not exceed the nominal current of the step-down jumper/push-in type jumper bar

Subject to changes. Please also observe the further product documentation!

Page 4/4 Version 20.11.2024